Quality is more than a word



Compact Ultra Low Temperature Chamber MC-712R·812R



High performance and reliability come in a compact package, covers wide range of temperature testing needs, from ultra-low temperature -85°C to high temperature +180°C.

Thanks to N-Instrumentation, now it's available Ethernet connection, which allows you to control and monitor the chamber remotely, from a pc via web browser. The new designed 36 percent larger square shape frost free window, made from multi layer glass with heater gives you superior visibility.

MC-812R



Wide temperature range

Two models are available: a chamber with a temperature range from -85° C to $+180^{\circ}$ C and a chamber with a temperature range from -75° C to $+100^{\circ}$ C. They can be used for various purposes including temperature characteristic testing and low temperature storage testing.

Remote monitoring and control (Ethernet connection)

By adding optionally available "Ethernet Port (LAN Port)", you can connect the chamber to your local area network. By doing so, you can control and monitor the chamber from any computer on the network, using a web browser. You can program test patterns, start and stop the operation without you actually being at the site.

* This operation can only be performed when the power breaker is "ON"

Using sampling data

Sampling data (temperature set point and process value) can be copied via a USB memory device or recorded directly. It is also possible to copy program patterns between chambers without using a PC, enabling effective use of data.

* USB memory is not included.

Editing program patterns and displaying graphs

The program patterns registered in the test chamber can be edited via web browser and sampling data can be displayed as graphs.

Using the PC application software "Pattern Manager Lite"*, program patterns on a PC can be edited, displayed as graphs or output as CSV data even if offline.

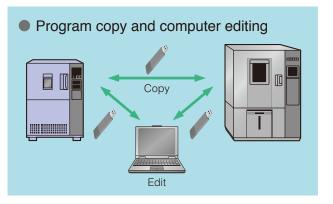
*The Pattern Manager Lite software can be downloaded from the Test Navi website. See page 4.




Test area

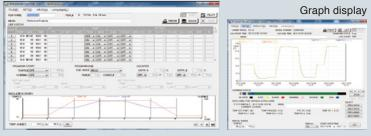


USB memory port



Web browser





 CONSTANT
 Image: Constant - Cons

Information				
STOP	QAR 0 0 0 0 0 0 0 0 0 0 0 0 0 0 0 0 0 0 0			
	101			
Information	Help / Action			
Reminder No. 3	Specified time has passed. See reminder screen.			
	ACCESSORY			

N-Instrumentation

	T	
Operating mode	Constant operation, program operation, (Optional) remote operation, stop	
Setting range	Constant setup3 patternsProgram setup40 patterns (99 steps per program)	
Language	English, Russian (switch without restarting)	
External memory function	 Interface USB 2.0 standard compliant (A-type connector) Supported functions Write log, Read/Write program (application software: Pattern Manager Lite), write backtrace 	
I/O	Interface RS-485	
Web function (Optional)		

Tabbed user interface

Provides high resolution and fast display. Tabs at the bottom of the screen make it easy to activate any section.

Register test patterns

Up to 40 program operation setting with maximum of 99 steps and 3 constant operation settings can be registered.

Trend graph output

Trend graphs are displayed in the screen and recorded in the internal memory according to set conditions. Data can be also recorded directly onto USB memory for backup purposes. Measurement intervals and other conditions are capable to change.

Information

The information section shows information on the chamber status. Messages displayed according to operating timer inform you of maintenance checks. It is also possible to register and use additional notification items.

Supported languages

A simple operation changes display text to English or Russian.

Backtrace function

When the chamber stops because of trouble, the operation status just before the chamber stops is automatically recorded and saved. Saved data can be transferred by USB memory.

E-mail the data to ESPEC, and to be provided troubleshooting.

Download test profiles from Test Navi

ESPEC's reliability test information website, "Test Navi" complies with various test standards for environmental testing. It is possible to download program patterns of various test standards and paste them on to your chamber, or edit them using the Pattern Manager Lite.



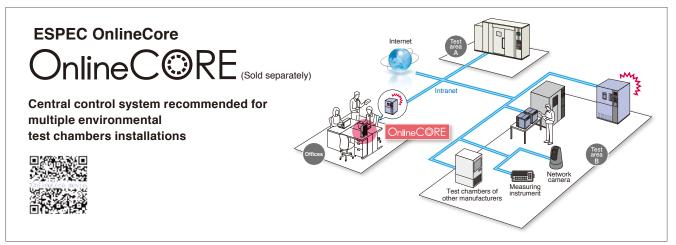
Backtrace setting

• Test Navi (http://www.test-navi.com/eng/index.html)

This website provides practical knowledge on environmental testing that ESPEC has acquired through years of experience, as well as covering everything from the fundamentals to the latest information on environmental and reliability testing.



- Updates for product software
- Search for environmental test standards
- Download test profiles from a list of environmental test standards



For Pattern Manager Lite Test methods download

*Please contact ESPEC for more information, about which products can be connected.

SPECIFICATIONS

Мо	Model		MC-712R	MC-812R	
System			Balanced Temperature Control system (BTC system)		
Performance *1	Temp. ra	nge	-75 to +100°C (-103 to +212°F)	-85 to +180°C (-121 to +356°F)	
	Temp. flu	ctuation	±0.5°C	±0.5°C: at -85 to +100°C ±1.0°C: at +100.1 to +180°C	
	Temp. gra Temp. va	adient / riation in space	4.0°C	4.0°C: at -85 to +100°C 8.0°C: at +100.1 to +180°C	
	Temp. rat	te of change	Heat up rate: 7.0°C /min. Pull down rate: 1.7°C /min.	Heat up rate: 5.5°C /min. Pull down rate: 2.2°C /min.	
	Temp. ex achievem	treme nent time * ²	Heat up time: +20→+100°C Approx. 20 min. Pull down time: +20→-70°C Approx. 60 min.	Heat up time: +20→+180°C Approx. 30 min. Pull down time: +20→-80°C Approx. 70 min.	
Heater			Nichrome-strip wire heater 1 kW		
Cooler			Plate-fin cooler		
Refrigeration system		system	Mechanical cascade refrigeration system (air-cooled condenser)		
Refrigerator			Hermetically sealed compressor (R404A/ R508A)		
Expansion mechanism		echanism	Capillary tube system		
Fittings			Viewing window (W107×H120 mm with frost prevention heater), Cable port (ø50 mm×1), Power cable (about 3.0 m), Drain tube (0.5 m), USB memory port, Specimen power supply control terminal, RS-485 interface		
Capacity			64L		
Inside dimensions		sions	W400×H400×D400 mm (W15.7×H15.7×D15.7 in.)		
Outside dimensions *3		nsions *3	W900×H1200×D610 mm (W35.4×H47.2×D24.0 in.)		
Weight			165kg		
Pow		200V AC 3ø 3W 50/60Hz	12A	14A	
	wer supply	220V AC 3ø 3W 60Hz	12A	14A	
		380V AC 3ø 4W 50Hz	8.3A	9.2A	
Allowable ambient conditions		bient conditions	0 to +40°C		

*1 The performance values are based on IEC60068-3-5;2001, JTM K07;2007 for ambient temperature +23°C, related humidity 65%rh, rated voltage, and no specimen.

- 1

*2 Temperature extreme achievement time accuracy is within Max. +10% due to power frequency change.

*3 Excluding protrusions.

ACCESSORIES

- 2 · Shelf (stainless)
- Shelf brackets (stainless) 2 sets
- Cable port rubber plug (ø50 mm) 1
- Chamber lamp • Glass tube fuse 1 (250V AC 3A), 2 (250V AC 5A)
- Thermal fuse
- User's manual (CD)

SAFETY DEVICES

- · Leakage breaker for power supply (for 200/220V AC only) • Temperature switch for
- Circuit breaker (for 380V AC only)
- · Control circuit overload & short circuit protective fuse
- System error
- Room temperature compensation burnout detection circuit.
- · Dry bulb temperature burnout detection circuit
- · Temperature switch for air circulator
- Thermal fuse
- · Refrigerator overload relay
- SSR overload & short circuit protecting circuit breaker

- Reverse prevention relay
- compressor
- Refrigerator automatic delay circuit (built inside temperature controller)
- Absolute upper/lower temperature limit alarm (with built-in temperature controller)
- Overheat protector
- Temperature upper limit deviation alarm
- · Specimen power supply control terminal
- · Electrical compartment door switch

OPTIONS

Power cable

Select one instead of the standard 3 m cable.

- 5 m
- 10 m
- * Excluding 380V AC.

Additional cable port

Provided in addition / replacement of the standard cable port (left side, ø50 mm). Available location:

- Left side
- Ceiling
- Available dimensions:
- ø25 mm
- ø50 mm
- ø100 mm
- * Comes with a rubber plug and a cap.



Cable port rubber plug

Prevents air leakage from the cable port. • 50 mm

Shelf / Shelf bracket

Equivalent to standard accessory.



Web function Ethernet port

It is an embedded server solution that allows monitoring and programming chamber via any computer, tablet computer, or other terminal.

I/O Interface

Communication ports to connect the chamber to a PC.

- RS-232C
- GPIB

Communication cables

- RS-485 5 m / 10 m / 30 m • GPIB 2 m / 4 m
 - 2 / 11

Paperless recorder

A temperature recorder that utilizes a liquid-crystal display fitted with a touch-panel. Display: 5.7inch color touch panel Scan interval: 5 sec. (default) Internal recording media: Flash memory 8MB External recording media: CF memory card (Supplies with a 256 MB CF card) USB flash drive

< Temperature type > No. of input channel:

Temperature 1

(5 more channels can be turned ON)

Sin a ta/die Saee	976-21 176+624	2014/10/00 14:24:38
25.3	24.8	24.8

		8:2:0
		8.8.0
76-71	488 V-7 12	C.F. DISPLAY
94-71	423 V-5 12	CF DISPLAY
74-71	480 V-2 12	CE DISPLAY

Recorder

- RJ23 6 dots -100 to +100°C
- RJ25 6 dots -100 to +200°C

Temperature recorder wiring

Preparation of a power cable, temperature sensor and a grounding wire for recorder installation in the future.

Thermocouple

For measuring specimen temperature

- Thermocouple type T (Copper/Copper-Nickel)
- 2 m
- 4 m
- 6 m

Alarm output terminal

If the safety device of the chamber is activated, external alarm terminal will notify it to a remote point.

Emergency stop pushbutton

Stops the chamber immediately. * Excluding 380V AC.

Caster

Installed for mobility. 4 casters, with leveling feet

Afety precautions

- Do not use specimens which are explosive or flammable, or which contain similar substances. To do so could be hazardous, as this may lead to fire or explosion.
- Do not place corrosive substances in the chamber. If corrosive substances are generated by the specimen, the life of the chamber may be significantly shortened specifically because of the corrosion of stainless steel and copper and because of the deterioration of resin and silicon.
- Do not place living beings or substances that exceed allowable heat generation.
- Be sure to read the user's manual before operation.

ESPEC CORP. http://www.espec.co.jp/english Head Office

3-5-6, Tenjinbashi, Kita-ku, Osaka 530-8550, Japan Tel: 81-6-6358-4741 Fax: 81-6-6358-5500

ESPEC NORTH AMERICA, INC. Tel: 1-616-896-6100 Fax: 1-616-896-6150 ESPEC EUROPE GmbH

Tel: 49-89-1893-9630 Fax: 49-89-1893-96379 ESPEC ENVIRONMENTAL CHAMBERS

SALES AND ENGINEERING LTD. STI. Tel:90-212-438-1841 Fax:90-212-438-1871

ESPEC ENVIRONMENTAL EQUIPMENT (SHANGHAI) CO., LTD.

Head Office				
Tel:86-21-51036677	Fax:86-21-63372237			
BEIJING Branch				
Tel:86-10-64627025	Fax:86-10-64627036			
GUANGZHOU Branch				
Tel:86-20-83317826	Fax:86-20-83317825			
SHENZHEN Branch				
Tel:86-755-83674422	Fax:86-755-83674228			
SUZHOU Branch				
Tel:86-512-68028890	Fax:86-512-68028860			
TIANJIN Branch				
Tel:86-22-26210366	Fax:86-22-26282186			
XI'AN Branch				
Tel:86-29-88312908	Fax:86-29-88455957			
CHENGDU Branch				
Tel:86-28-88457756	Fax:86-28-88474456			
ESPEC TEST TECHNOLOGY (SHANGHAI) CO., LTD.				
Tel: 86-21-68798008	Fax: 86-21-68798088			
ESPEC ENGINEERING (THAILAND) CO., LID.			

Tel: 66-3-810-9353 Fax: 66-3-810-9356





ISO 9001/JIS Q 9001 Quality Management System Assessed and Registered

ESPEC CORP. has been assessed by and registered in the Quality Management System based on the International Standard ISO 9001:2015 (JIS Q 9001:2015) through the Japanese Standards Association (JSA).







ISO 14001 (JIS Q 14001) Environmental Management System Assessed and Registered ESPEC CORP. (Overseas subsidiaries not included)

* Registration : ESPEC CORP. (Overseas subsidiaries not included)

•Specifications are subject to change without notice due to design improvements. •Corporate names and trade names mentioned in this catalog are trademarks or registered trademarks.